

Commander Series® Atmospheric Vent Commercial Gas Water Heater



Photo is of UCG-100H-199-3N

FEATURING:



The Commander Series® Models feature:

- ICON HD®—Intelligent proven design combines temperature control, diagnostic codes, and system ignition functions into a single control board with a digital LCD display.
 - Operation Mode—Two different digitally displayed operation modes have the capability of adjusting the temperature setting up to 180°F (82°C), and adjusting the degree setting (°F to °C, or °C to °F).
- BMS Integration—Via Modbus standard, BACnet® compatible via gateway kit.*
- Optional Air Intake Ducting Optional ducting of PVC, CPVC, or ABS air intake. Can either be installed as a traditional atmospheric product requiring inside air for combustion or applications where outside air is preferred.
- Premix Power Burner—A self compensating negative pressure system automatically regulates fuel flow when a change in combustion air is detected. This provides for optimum combustion and efficiency. Automatically adjusts for altitudes up to 10,000 ft (3048m).
- Direct Spark Ignition—For improved operational dependability and durability.
- Two Pass Fire-Tube Heat Exchanger System—Keeps hot combustion gases moving at a high velocity. The combination of high turbulence and velocity causes an enormous rate of heat transfer into the water.
- Sanitizing Capability—Complies with sanitation capabilities up to 180°F (82°C).
- Factory-Installed Hydrojet® Total Performance System—Sediment reducing device that also increases first hour delivery of hot water while minimizing temperature build-up in tank.
- Vitraglas® Lining—An exclusively engineered enamel formula that provides superior tank protection from the highly corrosive effects of hot water. This formula (Vitraglas®) is fused to the steel surface by firing at a temperature of over 1600°F (871°C).
- Insulation System—Non-CFC foam covers the sides and top of the tank, reducing heat loss. This results in less energy consumption, improved efficiencies, and jacket rigidity.
- Water Connections Factory-installed true dielectric fittings extend water heater life and simplify water line connections.
- 1" (25mm) NPT Side Connections for Space Heating.
- Up to 82% Thermal Efficiency.
- Zero Inch Clearance to Combustibles.
- Hand Hole Cleanout.
- NSF Construction Available.
- T&P Relief Valve—Installed.
- Low Restrictive Brass Drain Valve—Durable tamper proof design.
- Ultra Low NOx Construction (14 ng/J NOx or natural gas and 77 ppm NOx limit for liquid propane).
- CSA Certified Low Lead Content.
- ASME Code Available on All Models.









* Not available on certain dash number variations.

3 or 5-Year Limited Tank Warranties / 1-Year Limited Warranty on Component Parts.

For more information on warranty, please visit www.bradfordwhite.com
For products installed in USA, Canada. and Puerto Rico. Some states do not allow limitations on warranties. See complete
copy of the warranty included with the heater.

Commander Series® Atmospheric Vent Commercial Gas Water Heater

Commander Series® Models Meet or exceed ASHRAE 90.1 (latest edition). C.E.C. Listed NATURAL AND LIQUID PROPANE GAS Up to 82% Thermal Efficiency GPH Recovery at Degree Rise* Rated Approx. Model Nominal Floor Jacket Vent Floor Floor Floor Floor to Cold Water Depth Floor to Floor Water Gas Valve Shipping Weight Number Volume to Dia. Size Cold to Hot Conn. Open Conn. T&P Vent Gas Top of Conn./Hot Water Water NPT U.S. Water Conn Conn. Conn. Conn. Conn. Heater Conn. Gal. Gai. BTÚ/Hr 40°F 100°F 140°F in. in in in. in lbs. UCG-80H-125-3N(A) 67 125,000 308 123 88 57 28 5 441/4 541/2 613/8 553/4 30 93/4 4615/16 11/2 3/4 3/4 535 80 57 UCG-80H-199-3N(A) 81 67 199 999 493 197 141 28 6 441/4 541/2 613/8 553/4 30 93/4 4615/16 11/2 3/4 3/4 535 UCG-80H-270-3N(A) 82 67 270,000 665 266 190 57 28 441/4 613/8 553/4 30 93/4 46 15/16 11/2 3/4 545 6 541/2 1 UCG-80H-399-3N(A) 83 67 399,999 960 384 274 57 28 8 441/4 541/2 613/8 553/4 30 93/4 4615/16 11/2 3/4 545 141 11/2 3/4 3/4 UCG-100H-199-3N(A) 199,999 197 $64^{7/8}$ 28 523/4 631/4 30 93/4 553/8 632 100 83 493 6 623/4 70 11/2 UCG-100H-270-3N(A) 100 83 270,000 665 266 190 647/8 28 6 52 3/4 623/4 70 631/4 30 93/4 553/8 3/4 632 553/8 UCG-100H-399-3N(A) 98 82 399.999 994 398 284 647/8 28 8 523/4 623/4 70 631/4 30 93/4 11/2 3/4 1 657 LPH Recovery Rated Relief Approx. Model Nominal at Degree Rise Floor Jacket Floor Floor Floor Floor to Depth Floor Water Gas Valve Volume to Dia. Size to to **Cold Water** Cold to Hot Conn. Conn. Open Weight Top of Conn. Conn. Conn. Heater Water Conn Conn. Conn. 22°C 56°C Liters 78°C mm. mm. kgs. mm. mm. UCG-80H-125-3N(A) 1164 466 1448 1124 1416 19 243 303 36.6 333 1384 752 247 711 127 38 19

For Propane Gas models change suffix "N" to "X". Example: UCG-100H-199-3**X** (UCG-100H-399 available in Natural Gas only). All models comply with the latest Ultra Low NOx requirements (14 ng/J or less for natural gas and 77 ppm NOx limit for liquid propane).

1124

1124

1124

1340

1340

1340

1384

1384

1384

1594

1594

1594

1569

1569

1569

1778

1778

1778

1416

1416

1416

1606

1606

752

752

752

752

752

752

247

247

247

247

247

247

1192

1192

1192

1406

1406

1406

38

38

38

38

38

38

19

19

19

19

19

19

19

25

25

19

25

25

243

247

247

286

286

298

Amp Draw range = 1.0 to 1.8 amps.

UCG-80H-199-3N(A)

UCG-80H-270-3N(A)

UCG-80H-399-3N(A)

UCG-100H-199-3N(A)

UCG-100H-270-3N(A)

UCG-100H-399-3N(A)

(A) ASME - All models are available with ASME construction.

58.6

79 1

117.2

58.6

79.1

117.2

1864 746 533

2517 1007 719

3634

1866 745 533

2517 1006 719

1454 1038

1476

1448

1448

1448

1648

1648

1648

711

711

711

711

711

711

152

152

203

152

152

203

To order ASME construction add the (A) to the end of the model number.

For 5 year warranty models, change suffix "3" to "5"

Example: UCG-100H-199-5N

BACnet® Gateway Kit Number – 415-53943-00.

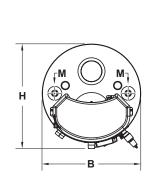
303

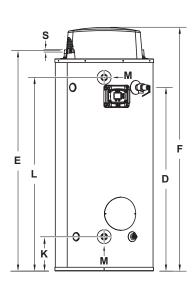
303

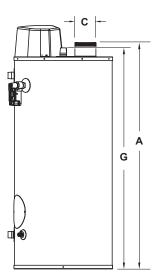
303

379

379

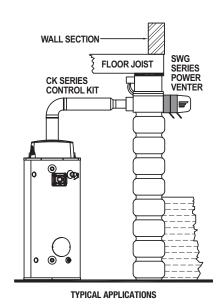






^{*} Based on manufacturer's rated recovery efficiency.

Commander Series® Atmospheric Vent Commercial Gas Water Heater



Optional Air Intake Ducting Maximum Lengths

Model	2" PVC, ABS, or CPVC	3" PVC, ABS, or CPVC	4" PVC, ABS, or CPVC
UCG-80H-125-3(N,X)(A)	20 ft.	50 ft.	75 ft.
UCG-80H-199-3(N,X)(A)	20 ft.	50 ft.	75 ft.
UCG-100H-199-3(N,X)(A)	20 ft.	50 ft.	75 ft.
UCG-80H-270-3(N,X)(A)	20 ft.	50 ft.	75 ft.
UCG-100H-270-3(N,X)(A)	20 ft.	50 ft.	75 ft.
UCG-80H-399-3(N,X)(A)	N/A	25 ft.	50 ft.
UCG-100H-399-3N(A)	N/A	25 ft.	50 ft.

Optional Power Vent Kits – for side wall termination only.

Model Numbers Kit Number

Model Numbers UCG-80H-125/199/270, UCG-100H-199/270:

239-81764-00

UCG-80H-399,

UCG-100H-399: 239-81766-00



Recovery Data

11000 VOLY Data																								
Model	GPH Recovery at Degree Rise*								LPH Recovery at Degree Rise*															
Number	30°F	40°F	50°F	60°F	70°F	80°F	90°F	100°F	110°F	120°F	130°F	140°F	17°C	22°C	28°C	33°C	39°C	44°C	50°C	56°C	61°C	67°C	72°C	78°C
UCG-80H-125-3N(A)	414	311	248	207	177	155	138	124	113	104	96	89	1567	1177	939	784	670	587	522	469	428	394	363	337
UCG-80H-199-3N(A)	663	497	398	331	284	248	221	199	181	166	153	142	2510	1881	1507	1253	1075	939	837	753	685	628	579	538
UCG-80H-270-3N(A)	895	671	537	447	383	335	298	268	244	224	206	192	3388	2540	2033	1692	1450	1268	1128	1014	924	848	780	727
UCG-80H-399-3N(A)	1293	970	776	646	554	485	431	388	353	323	298	277	4895	3672	2937	2445	2097	1836	1632	1469	1336	1223	1128	1049
UCG-100H-199-3N(A)	663	497	398	331	284	248	221	199	181	166	153	142	2510	1881	1507	1253	1075	939	837	753	685	628	579	538
UCG-100H-270-3N(A)	895	671	537	447	383	335	298	268	244	224	206	192	3388	2540	2033	1692	1450	1268	1128	1014	924	848	780	727
LICG-100H-399-3N(A)	1325	994	795	663	568	497	442	398	361	331	306	284	5016	3763	3009	2510	2150	1881	1673	1507	1367	1253	1158	1075

^{*} Based on manufacturer's rated recovery efficiency.

Commander Series® Atmospheric Vent Commercial Gas Water Heater

Sample Specification
The water heater shall be a Bradford White model UCG with a rated storage capacity of not less than gallons/ liters, a minimum gas inpu
of BTU/Hr., a minimum recovery of GPH/LPH at 100°F (56°C) temperature rise, a Thermal Efficiency Rating of It shall be design
certified by CSA International (formerly AGA and CGA) for 180°F (82°C) application, either with or without a separate storage tank. The tank shall be lined with
Vitraglas® vitreous enamel and shall have a bolted hand hole cleanout. This water heater shall be equipped with stainless steel cold water inlet, Hydrojet®
Sediment Reduction System. The heater shall be insulated with Non-CFC foam. This water heater shall be equipped with an ICON HD® ignition system
an ASME rated T&P relief valve and a premix combustion system. The water heater shall be factory assembled and tested. A digital LCD display shall be
integrated into the front and be an adjustable electronic thermostat to any temperature up to 180°F. A recycling Energy Cut Off (E.C.O.) shuts off all gas in
the event of an overheat condition. The entire installation shall be made in compliance with state and local codes and ordinances.

General

All gas water heaters are certified at 300 PSI test pressure (2068 kPa) and 150 PSI working pressure (1034 kPa). All models are design certified by CSA International (formerly AGA/CGA), to ANSI standard Z-21.10.3, for up to 180°F (82°C) application as an Automatic Storage Heater. As an Automatic Storage Heater, all models are complete, self-contained water heating systems. It needs no separate storage tank, pump, wiring or elaborate piping network. When equipped with a mixing valve, it can supply 180°F (82°C) sanitizing and lower temperature general purpose hot water simultaneously. These models can be used either as a single unit or in multiples connected in series or parallel (recommended).

Dimensions and specifications subject to change without notice in accordance with our policy of continuous product improvement.

AMERICAN STRONG

Sales: 800-523-2931 ■ Fax 215-641-1612

24/7 Technical Support: 800-334-3393

Email techserv@bradfordwhite.com

Products made by Bradford White are manufactured in the United States using the finest raw materials and components from around the world.